

Using Family Connection

Online Resource for Planning & Advising Overview for Parents



Overview

What is Family Connection?
How do I access it?
How do you register?
What can I do with it?
How does it help career and college planning?



What is it?

- Web-based resource that supports course, career, and college planning
- Specific to our school
- Linked with Naviance Succeed, a service that we use in the counseling office



How is it accessed?

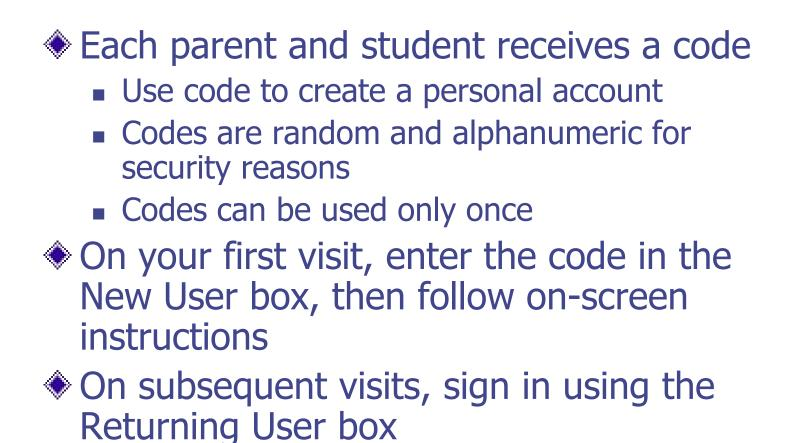
Family Connection is on the Web

 http://connection.naviance.com/whittier

 Parent accounts
 Student accounts



How do you register?





What can it do?

Share plans
 Complete surveys
 Compare colleges
 Links to selected third-party resources
 Track deadlines
 Produce scattergrams
 Show schedule of college visits



Main Page

| Welcome | to | Family | Connection |
|---------|----|--------|------------|
|---------|----|--------|------------|

| 1 | Vice | to | see | you | again! | Please | log | in. |
|---|------|----|-----|-----|--------|--------|-----|-----|
| 1 | Use | rn | am | e | | | | |

password

🗏 remember me



forgot your password?

need additional help?

are you new here?

<u>i'm a guest ></u>

i need to register >

Naviance High School

910 17th Street NW Suite 1000 Washington DC 20006 p: (202) 349-2700



After Sign in

| Naviance High School | Logged in as: Chelsie McKenzle Shaffer (log out) | Manage my account |
|--|---|---|
| courses colleg | Hi, I'm the Navi ges careers about me | gator |
| <u>courses</u> <u>colleges</u> <u>careers</u> <u>about me</u> | what's new Erin Garland sent you an email. Josh Mechanic sent you an email. from my school | |
| <u>courses</u> <u>colleges</u> <u>careers</u> | WELCOME BACK SENIORS Updates Great new website from the US Dept of Education | Vou have <u>2 new messages</u> <u>Document Library</u> <u>Contact Us</u> pages |
| | | counseling process srs and family conn. college intv. video fafsa video college app process careers & majors |
| | | sat & act prep college info-parents tips-fin aid student lounge "collegegoing" blog counselor's podcast |



College Profile

| Naviance High School | | | Logged | in as: Chels | ie McKenzie | Shaffer (<u>log out</u>) | | | | Ma | nage n | ny accour |
|--|--------------------------------|---|------------------------|------------------------|--------------------|----------------------------|---|----------------------|-------------------|-----|--------|-----------|
| search for colleges: | eges car Cornell U | reers | | out m | | S. | | | | | | _ |
| MORE SEARCH OPTIONS >> | | DOMESTIC ADMISSIONS Phone: +1-(607) 255-5241 Fax:+1-607 254-5175 Financial aid: N/A E-mail: SEND E-MAIL | | | | | INTERNATIONAL ADMISSIONS Phone: N/A Fax: +1-(607) 255-5452 Financial aid: N/A E-mail: N/A | | | | | |
| > colleges I'm thinking about | | | | | | | _ | | | | | |
| colleges I'm applying to | VISIT WEBSIT | E 📟 OVER | LAPS 🚧 | SCHOOL STA | TS I GRA | PH 🔓 ADD TO | LIST | | | | | |
| > visit schedule | | | | | | | | | | | | |
| | How You Compare | GPA | PSAT to SAT 1600 | PSAT to SAT 2400 | Single SAT 1600 | Combined SAT 1600 | Single SAT 2400 | Combined SAT 2400 | PLAN to ACT | ACT | IB | Accept |
| college research college match | Chelsie McKenzie Shaffer | - | - | - | 21 | 880 | 1400 | 1400 | 2 | 2 | 4 | 2 |
| > college compare | Cornell University* | 3.68 | 1326 | 2019 | 1326 | 1348 | 2019 | 2020 | 24 | 24 | 37 | 30/70 |
| > college lookup | | | | | | | | | | | | |
| > college search | Admissions | Financial | Aid Maj | ors and Deg | grees Stu | lent Life | | | | | | |
| > college maps | No information | No information available. | | | | | | | | | | |
| > scattergrams | | | | | | Application H | listory | | | | | |
| in B | Class | | , | Apply | | Adr | nit | | Enroll | | | |
| acceptance history | 2008 | | 9 | 9 | | 5 | | | 2 | | | |
| > enrichment programs | 2007 | | | 17 | | 9 | | | 2 | | | |
| | 2006 | | | 5 | | 4 | | | 0 | | | |



10

Surveys

| Naviance High School | Logged in as: Chelsie McKenzie Shaffer (log out) | <u>Manage my account</u> |
|---------------------------|---|--------------------------|
| | | |
| | | |
| | | |
| | about me | |
| 👩 courses colleges ca | reers about me | |
| | | |
| surveys to take: Pre-reg | AP Survey | |
| and untion surrous | | |
| Students plan | ing to take an Advanced Placement Examination in May must complete this survey. | • |

| > graduation survey | Students planing to take an Advanced Placement Examination in May must complete this survey. |
|-------------------------------|---|
| junior survey | This survey will serve as a preliminary registration for the AP Exam(s) that you indicate. |
| > graduation survey | ONLY THOSE STUDENTS THAT REPORT THAT THEY ARE TAKING AP EXAMS WILL BE CONTACTED TO COMPLETE THE REGISTRATION PROCESS! The registration survey must be completed and submitted by Friday. |
| > fall senior survey | The cost for each Advanced Placement Test is \$84.00, payable by check, to Naviance High School. Cash will not be accepted. |
| > pre-reg ap survey | Payment for AP Examinations Must be made by May 1st. |
| view all surveys | Please save your answers periodically if you need longer than one hour to complete this form. Your session will expire after one hour if you have not changed the page. |
| | *1. Last Name |
| survey history | |
| | *2. First Name |
| official things: | |
| > my profile | *3. Grade |
| > my inbox | (select answer) |
| > my account | *4. Enter Today's Date |
| / my account | (MM/DD/YYYY) |
| my test scores | *5. Do you plan to take an AP Exam? If you do not plan to take an AP exam: In question #7 cliick on "I do not plan to take an AP Examinaton", then |
| | go to question # 11 O Yes |
| | O No |
| my interests: | 6 In the sense provided enter the number of Advanced Discovery sources you also to take |
| > favorite colleges | 6. In the space provided, enter the number of Advanced Placement courses you plan to take. |
| favorite careers and clusters | *7 Plassa calart the Advanced Placement cource(c) you are planning to take in May 2007 |

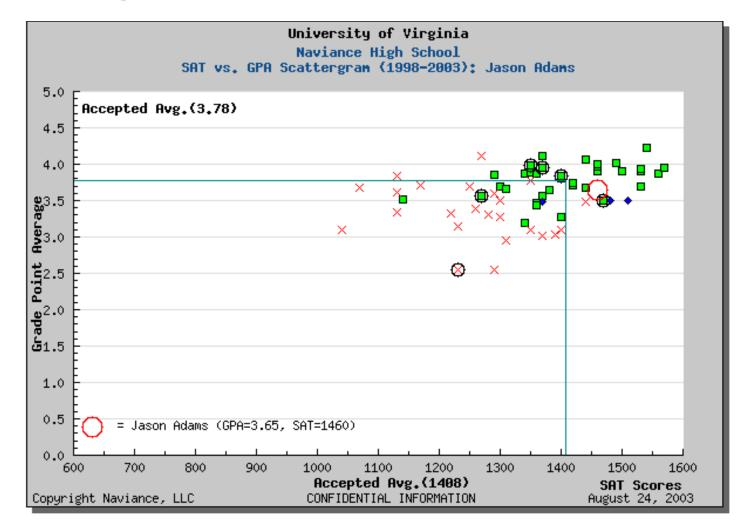


College Compare

| | GPA | PSAT to SAT | Single SAT | Combined SAT | PLAN to ACT | ACT | IB | % accept |
|---------------------|------|----------------|------------|-----------------|----------------|-----|----|-------------|
| Jason Adams | 3.65 | 1470 | 1460 | 1460 | - | - | - | - |
| UC Berkeley | 4.22 | 1540 | 1540 | 1540 | 28 | 28 | 34 | 100% |
| Cornell Univ | 3.52 | 1346 | 1346 | 1347 | 14 | 14 | - | 60% |
| Emory Univ | 3.48 | 1475 | 1475 | 1480 | 15 | 15 | - | 100% |
| George Wash Univ | 3.50 | 1359 | 1359 | 1361 | 19 | 19 | 34 | 35% |
| Harvard Univ | 3.65 | 1460 | 1460 | 1460 | - | - | - | 100% |
| U of Virginia | 3.81 | 1435 | 1435 | 1435 | 25 | 25 | - | 60% |



Scattergram







colleges I'm applying to

+ add to this list | view detailed status

| | | | | | | | | | | | Action | S | |
|-------------------------------|------|---------------|-------------------------|-----------|------------|--------------------------------|-------------------|----------|----------|--------|------------|------|-----|
| College | Туре | Common App | Expected Difficulty* | Deadline† | Transcript | Office Status | My Application | WL Defer | Results | EDIT C | ONTACT GF | (APH | www |
| American Univ | RD | Yes | N/A | 1/15/10 | sent | Initial materials submitted | | | Accepted | 6 | | Ŧ | - |
| Boston Coll | RD | Yes | N/A | 1/1/10 | requested | Pending | | | Unknown | 0 | I | Ŀ | |
| ■ Brigham Young Univ Idaho | RD | - | N/A | - | no request | Pending | | | Unknown | 6 | | Ŧ | |
| Brown Univ | ED | - | N/A | 11/1/09 | requested | Pending | | | Unknown | 0 | I | æ | |
| Cornell Univ | RD | Yes | N/A | 1/1/10 | sent | Initial materials submitted | | х | Unknown | 6 | a (| Ŀ | |
| Harvard Univ | ED | Yes | N/A | - | requested | Initial materials submitted | app submitted | х | Unknown | 0 | 3 | Ŀ | B |
| Longwood Univ | RD | - | N/A | - | requested | Initial materials submitted | app submitted | | Accepted | 6 | | ł | , |

Delete Application

College that I am attending

Harvard Univ

Teacher Recommendations

No teachers currently listed.



Explore Careers

Explore Careers :: Orthodontists

+ add to my list

Overview Knowledge & Skills Tasks & Activities Wages

Job Description

Examine, diagnose, and treat dental malocclusions and oral cavity anomalies. Design and fabricate appliances to realign teeth and jaws to
produce and maintain normal function and to improve appearance.

Interests

Holland Interest Code: IRS

Investigative

Investigative occupations frequently involve working with ideas, and require an extensive amount of thinking. These occupations can involve searching for facts and figuring out problems mentally.

Realistic

Realistic occupations frequently involve work activities that include practical, hands-on problems and solutions. They often deal with plants, animals, and real-world materials like wood, tools, and machinery. Many of the occupations require working outside, and do not involve a lot of paperwork or working closely with others.

Social

Social occupations frequently involve working with, communicating with, and teaching people. These occupations often involve helping or providing service to others.

Related Occupations

- Chiropractors
- Dental Assistants
- Dental Hygienists
- Dentists
- Optometrists



Personality Type



Confidential Report

Justin Adkins



Personality Type:ESTJ You described your profile as:Very Accurate

Introduction

Of the many factors that contribute to a successful future, an understanding of Personality Type is among the most useful.

While interests and skills change during the course of a person's life, the one thing that does remain constant is an individual's Personality Type - the innate way each person naturally prefers to see the world and make decisions. And although all individuals are unique, people of the same type share enormous similarities in the kinds of academic subjects and careers they find interesting, and the kind of work they find satisfying.

By understanding the role Personality Type plays, people can gain important insights into their educational, career, and relationship needs. And because people of different types often communicate in very different ways, counselors and teachers can learn which strategies work most effectively with each individual student.

Understanding you, Justin

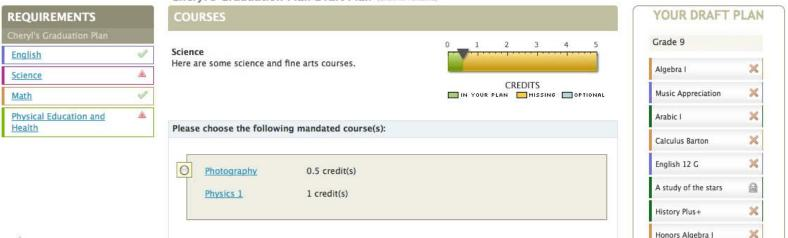
People like you are outgoing, responsible, and quite strong willed. You like to be around other people and are talkative, friendly, and confident. You prefer to be in charge of any situation, and are usually good at organizing events and groups of people. Since you are so concerned about fairness, and have very clear opinions about what's right and wrong, you tend to become annoyed when people make exceptions to the rules or simply ignore them altogether. Outspoken, honest, and direct, you may sometimes interrupt or bluntly step on peoples' toes without even realizing it. You are naturally quite organized and productive, make quick decisions, and like to finish one project on time and neatly before starting another.



Course Plans




Cheryl's Graduation Plan Draft Plan (click to rename)





How does it help?

- Shared resource linking home to school
- On-line tool for collaboration among counselors, students, and parents
- Accurate, complete records about student choices from our school
- Realistic assessments of your child's chances of admission at colleges where prior graduates have applied
- Career exploration
- Course planning





For more information, please contact your child's counselor